









LS-11602 LS-11602N LS-11602W LS-11602XW

# **FEATURES**







LS-11602

LS-11602W/LS-11602XW

LS-11602N

### **Back**

- One-piece, injection moulded, high impact polypropylene outerback for ease of maintenance.
- Optional swing back or fixed back
- 3 kinds of back pleats available
- Foam density:  $55 \pm 5 \text{kg/m}^3$





### Seat

- One-piece, injection moulded, high impact polypropylene seat pan for ease of maintenance.
- Ergonomic seat cushion design ensures maximum comfort
- Foam density: 65± 5kg/m3
- Cushion thickness: 120mm (4.7")
- Tip-up seat by counterweight mechanism ensures lifetime of smooth operation

# **FEATURES**

### Arm

- Flip-up integral cupholder armrest helps for added user space
- · Optional with or without padding

### **End panel & Leg**

- Optional end panel (LS-11602XW)
- Steel leg, powder coated







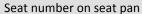




### **Other optional features**

- Seat number and row letter
- LED-lit aisle light, only available in LS-11602XW
- Leatherette headrest
- Embroidery logo or numbering
- CA117/BS5852 fire-retardant finish on foam or upholstery







Row letter



Embroidery logo

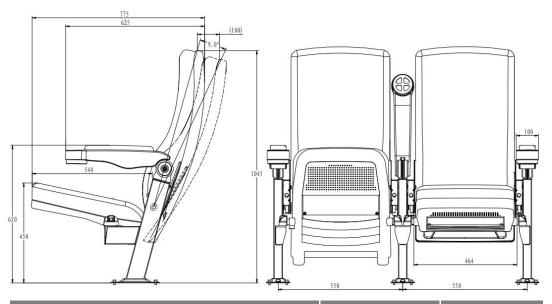
# **Claremont LS-11602**







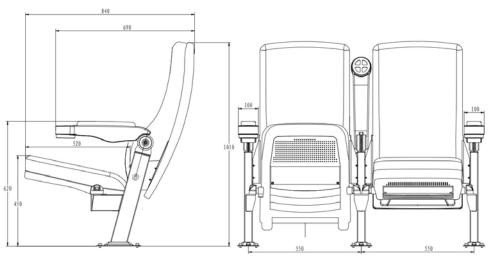




Description	MM	INCH
C/C (arm center to center)	550	21.7
Arm width	100	3.9
Overall depth before swing	775	30.5
Overall depth wth full swing	875	34.4
Inner seat depth	540	21.3
Floor to seat height	450	17.7
Floor to armrest height	620	24.4
Overall height	1045	41.1







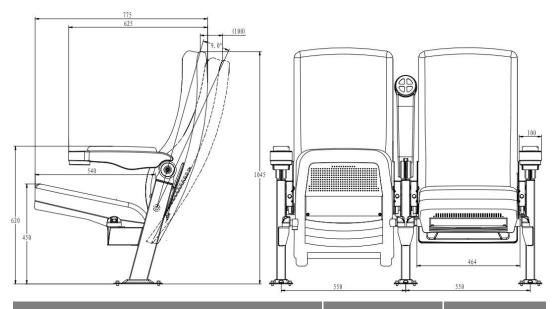
Back cushion in largest back pitch

Description	MM	INCH
C/C (arm center to center)	550	21.7
Arm width	100	3.9
Overall depth	840	33
Inner seat depth	520	20.5
Floor to seat height	450	17.7
Floor to armrest height	620	24.4
Overall height	1010	39.8

## **Claremont LS-11602W**





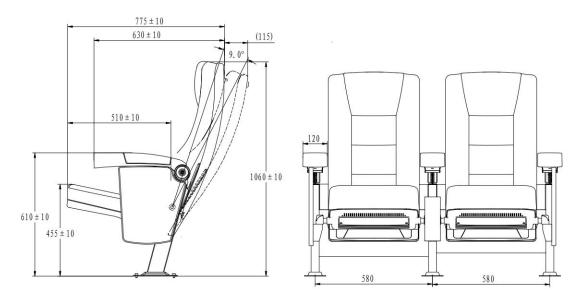


Description	MM	INCH
C/C (arm center to center)	550	21.7
Arm width	100	3.9
Overall depth before swing	775	30.5
Overall depth wth full swing	875	34.4
Inner seat depth	540	21.3
Floor to seat height	450	17.7
Floor to armrest height	620	24.4
Overall height	1045	41.1

## **Claremont LS-11602XW**







Description	MM	INCH
C/C (arm center to center)	580	22.8
Arm width	120	4.7
Overall depth before swing	775	30.5
Overall depth wth full swing	890	35
Inner seat depth	510	20.1
Floor to seat height	455	17.9
Floor to armrest height	610	24
Overall height	1060	41.7




































# **QUALITY CONTROL** WE ALWAYS SEE THE BIG PICTURE. EVEN WITH THE SMALLEST COMPONENT







## CALIFORNIA PROPOSITION 65 WARNING

Dissoit angine subsust and some of its constituents are issues to the State of Gallfornia to eases somer, with defeats and other reproductive horse.

























Your New Seating Experience

#### LEADCOM CHINA

- +0086 400 885 5535
- info@leadcomseating.com
- 14/F, Yinhui Building, No. 117 Longyi Road, Tianhe District, Guangzhou, Guangdong, China 510635
- No. 10th, Section D, High-tech Industrial Zone, Leping Town, Sanshui District, Foshan City, Guangdong Province, China 528100

#### LEADCOM CANADA

- +1 289 813 2301
- wtang@leadcomseating.com
- 2275 Upper Middle Rd. East, Suite 101, Oakville, ON L6H 0C3

#### LEADCOM EUROPE

- +31 6260 84850
- info@leadcomseating.nl
- C. De Haasweg 30D, 3721 TK Bilthoven, The Netherlands